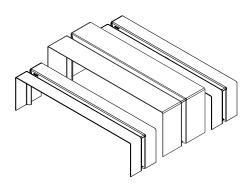


ANCHORING INSTRUCTIONS



ANCHORING THE BENCH / THE BENDED

INFORMATION

- This ground anchor can be used for fixing The Bench / The Bended to a solid surface such as concrete or paving.
- The anchor does not preclude theft.

TOOLS

- Wrench 13 mm
- Wrench 10 mm
- Allen wrench 4 mm
- Pencil
- Stone drill 8 mm
- Hammer

CONTACT

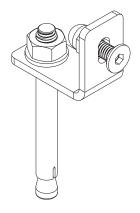
Do you have any questions, comments or suggestions about a product or our website? Do not hestitate to contact us.

Wünder - Ovenhoek 5, 8800 Roeselare, Belgium +32 (0) 51 79 17 31 - info@wunder.be

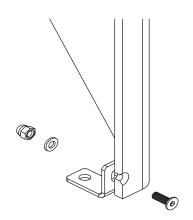


01

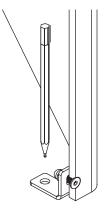
• The Bench / The Bended anchoring set • Fix the stainless steel bracket



02

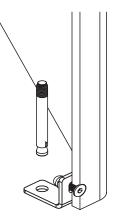


03



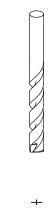
05

• Tap the concrete anchor into the • Tighten all connectors securely ground with a hammer



04

• Mark where the hole should be drilled • Drill an 8 mm hole in the solid surface



06

